Model

Solution and Estimation

Empirical Results

Conclusions

Estimating Macroeconomic Models of Financial Crises: An Endogenous Regime-Switching Approach

Gianluca Benigno¹ Andrew Foerster² Christopher Otrok³ Alessandro Rebucci⁴

¹Federal Reserve Bank of New York, LSE, and CEPR

²Federal Reserve Bank of San Francisco

³University of Missouri and Federal Reserve Bank of St Louis

⁴Johns Hopkins Carey Business School, CEPR and NBER

ABFER 8th Annual Conference 1st June 2021.

The views expressed herein are solely those of the authors and do not necessarily reflect the views of the Federal Reserve Banks

of New York, San Francisco, or St. Louis, or the Federal Reserve System.



Solution and Estimation

Empirical Results

Conclusions 00000

Motivation

- The global financial crisis (GFC) reignited a strong interest in the causes, consequences, and remedies of financial crises
- DSGE models with occasionally binding frictions proved successful for positive and normative purposes
- Structural estimation is important for inference, counterfactual analysis, and forecasting but in this environment is difficult

Model

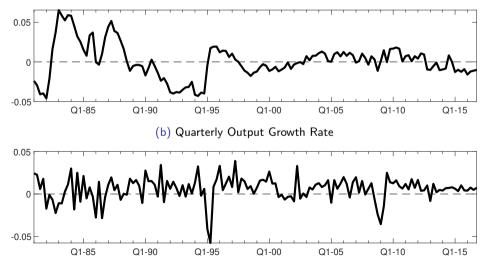
Solution and Estimation

Empirical Results

Conclusions 00000

Current Account and Output in Mexico

(a) Current Account to Output Ratio





- > New approach to specifying, solving, estimating models of occasionally binding constraints
 - Proposes a new formulation of the occasionally binding friction as an *endogenous* regime-switching process
 - Develops a general perturbation-based solution method for such a framework that is fast, scalable, and accurate
 - Estimate using full-information Bayesian methods
- Applies the framework to study the anatomy of Mexico's business cycle and financial crisis history since 1981

Model 0000000 Solution and Estimation

Empirical Results

Conclusions 00000

Empirical Results

- Estimate confidence sets on critical parameters governing the occasionally binding constraint
- > Estimated model fits cycles and crises well with its mechanisms rather than large shocks
- Matches second moments of the data
- ▶ Identifies financial crises of varying duration and intensity in line with Mexico's history
- Different shocks matter for different variables over the business cycles and drive different crisis episodes and phases

Model 0000000 Solution and Estimation

Empirical Results

Conclusions

Related Literature

- Literature on estimating DSGE models and a few papers attempting to estimate models with occasionally binding constraints
- ► Larger literature on solving and estimating Regime-Switching DSGE models
- Literature on business cycle in emerging markets



- Occasionally binding model specified as endogenous regime-switching
- Solution, its properties, and estimation
- Application and empirical results

Model •000000 Solution and Estimation

Empirical Results

Conclusions

Model Overview

- A workhorse medium-scale DSGE model
 - Two endogenous state variables and six shocks
 - Structure same as in Mendoza (2010) except for the borrowing constraint formulation
 - A broad set of shocks as in Garcia-Cicco, et. al. (2010)
- Distinctive feature: economy endogenously switches between two regimes
 - · Binding regime: the borrowing constraint holds with equality
 - Non-binding regime: borrowing is unconstrained
 - Switch is a stochastic rather then deterministic function of the endogenous level of leverage

Model 0000000 Solution and Estimation

Empirical Results

Conclusions 00000

Preferences and Technology

Representative household-firm with preferences

$$U \equiv \mathbb{E}_0 \sum_{t=0}^{\infty} \left\{ d_t \beta^t \frac{1}{1-\rho} \left(C_t - \frac{H_t^{\omega}}{\omega} \right)^{1-\rho} \right\}$$

GDP is gross output less intermediate expenditures

$$Y_t = A_t K_{t-1}^{\eta} H_t^{\alpha} V_t^{1-\alpha-\eta} - P_t V_t$$

Investment with adjustment costs

$$I_{t} = \delta K_{t-1} + (K_{t} - K_{t-1}) \left(1 + \frac{\iota}{2} \left(\frac{K_{t} - K_{t-1}}{K_{t-1}} \right)^{2} \right)$$

▶ Budget constraint: working capital ϕ , debt $B_t < 0$

$$C_t + I_t + E_t = Y_t - \phi r_t (W_t H_t + P_t V_t) - \frac{1}{(1 + r_t)} B_t + B_{t-1}$$

Model ○○●○○○○ Solution and Estimation

Empirical Results

Conclusions

Exogenous Processes

Technology

$$\log A_t = \rho_A \log A_{t-1} + \sigma_A \varepsilon_{A,t}$$

Terms of Trade

$$\log P_t = (1 - \rho_P) \log P^* + \rho_P \log P_{t-1} + \sigma_P \varepsilon_{P,t}$$

Preference

$$\log d_t = \rho_d \log d_{t-1} + \sigma_d \varepsilon_{d,t}$$

Expenditure

$$\log E_t = (1 - \rho_E) \log E^* + \rho_E \log E_{t-1} + \sigma_E \varepsilon_{E,t}$$

Country interest rate

$$\begin{aligned} r_t &= r_t^* + \sigma_r \varepsilon_{r,t} \\ r_t^* &= (1 - \rho_{r^*}) \overline{r}^* + \rho_{r^*} r_{t-1}^* + \sigma_{r^*} \varepsilon_{r^*,t} \end{aligned}$$

Model 0000000 Solution and Estimation

Empirical Results

Conclusions

Collateral Constraint

- Agent faces a regime-specific constraint
- ▶ In the binding regime ($s_t = 1$), borrowing is a fraction of the collateral value

$$\frac{1}{(1+r_t)}B_t - \phi(1+r_t)\left(W_tH_t + P_tV_t\right) = -\kappa q_tK_t, \quad \text{with multiplier } \lambda_t$$

▶ In the non-binding regime ($s_t = 0$), borrowing is unconstrained with "borrowing cushion" defined as

$$B_t^* = \frac{1}{(1+r_t)}B_t - \phi\left(1+r_t\right)\left(W_tH_t + P_tV_t\right) + \kappa q_tK_t,$$

Model ○○○○●○○ Solution and Estimation

Empirical Results

Conclusions

Endogenous Switching

- Assume transition between regimes is logistic
- ▶ In the non-binding regime, the probability that constraint binds next period is

$$\mathsf{Pr}\left(s_{t+1}=1|s_t=0
ight)=rac{\exp\left(-\gamma_0 B_t^*
ight)}{1+\exp\left(-\gamma_0 B_t^*
ight)}$$

In the binding regime, probability that constraint doesn't bind next period is

$$\mathsf{Pr}\left(s_{t+1} = 0 | s_t = 1
ight) = rac{\mathsf{exp}\left(-\gamma_1 \lambda_t
ight)}{1 + \mathsf{exp}\left(-\gamma_1 \lambda_t
ight)}$$

Regime in t determined before shocks at t

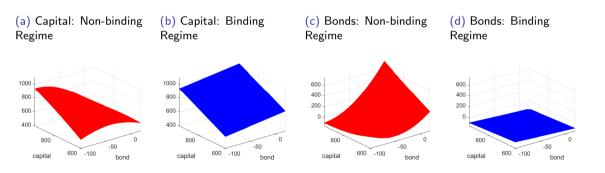
Model ○○○○○●○ Solution and Estimation

Empirical Results

Conclusions 00000

Remarks on Endogenous Switching Specification

▶ One: Agents in the model have rational expectations about endogenous switches



Remarks on Endogenous Switching Specification (Cont.)

Two: Both B_t^* and λ_t can be positive or negative, switches triggered stochastically

- Allows for both preemptive and delayed switches
- Consistent with growing body of evidence that switches occur stochastically
 - Borrowers and lenders renegotiate covenants as credit limits are approached, rather than triggering them as financial stress arises (Chodorow-Reich and Falato, 2017; Greenwald, 2019)
 - The likelihood of a financial crisis increases with leverage, but high leverage does not necessarily lead to a financial crisis (Jorda et al., 2013)
- **Three:** Nests a specification where the logistic becomes a step-like function
- Four: As is common in the extant literature, specification is not derives as outcome of an optimal contract, but could be derived from variation of costly state verification (e.g., Martin, 2008) or from heterogeneous agent environment (e.g., Fernandez-Villaverde et. al. 2020)

Model 0000000 Solution and Estimation

Empirical Results

Conclusions 00000

Solution Method

- ▶ Full set of structural equations (23 equilibrium conditions)
 - First-order conditions, resource constraints, prices
 - Exogenous processes
- Use regime-switching slackness condition to map regimes into traditional parameter switching
- Compute an approximate solution suitable for likelihood-based estimation building on the perturbation method of Foerster et. al. (2016)
- Single approximation point, which is the ergodic mean of the regimes
 - Between steady states of "binding" and "non-binding" regimes
 - Depends on relative frequency of regimes, which is itself endogenous
 - A fixed-point problem that can be solved with an iterative procedure

Model 0000000 Solution and Estimation

Empirical Results

Conclusions 00000

Regime Switching Slackness Condition

- Introduce the regime-switching parameters $\varphi(s_t) = \nu(s_t) = s_t$, where
 - $\varphi(s_t)$ is a parameter that affects the level of the economy
 - $u(s_t)$ is a parameter that affects the dynamics of the economy

$$\varphi\left(s_{t}\right)B_{ss}^{*}+\nu\left(s_{t}\right)\left(B_{t}^{*}-B_{ss}^{*}\right)=\left(1-\varphi\left(s_{t}\right)\right)\lambda_{ss}+\left(1-\nu\left(s_{t}\right)\right)\left(\lambda_{t}-\lambda_{ss}\right)$$

This formulation is continuously differentiable and implies that

$$egin{aligned} s_t &= 0 = arphi \left(0
ight) =
u \left(0
ight) &\Rightarrow \lambda_t = 0 \ \ s_t &= 1 = arphi \left(1
ight) =
u \left(1
ight) \Rightarrow B_t^* = 0 \end{aligned}$$

Model 0000000 Solution and Estimation

Empirical Results

Conclusions 00000

Properties of the Solution Method

- Proposition (Irrelevance of Endogenous Switching in a First-Order Approximation): The first-order solution of the model is identical to the first-order solution of an exogenous regime-switching model.
- This means that impact of *endogenous* switching on decision rules (precautionary behavior) requires at least second-order approximation
- Solution is fast, scalable, applicable to a general class of models, and accurate
 - We compare a stripped down version of the model with Mendoza and Villalvazo (2020)
 - Similar moments and dynamics in 1 second rather than 810
 - Euler equation errors in line with other perturbation approaches

Model

Solution and Estimation

Empirical Results

Conclusions 00000

Accuracy and Computing Time

Euler Equation Errors (log ₁₀ units)	FiPIt	End. Switch.
Bond - Mean	-6.27	-2.92
Bond - Max	-1.56	-1.61
Capital - Mean	-7.04	-3.61
Capital - Max	-6.68	-2.41
Computing Time (seconds)	810	1.00

FiPIt: Mendoza and Villalvazo (2020) solution of Mendoza (2010). **End. Switch.**: BFOR endogenous switching model. Both solutions yield moments and ergodic distributions very close to Mendoza (2010), but BFOR is closer to the data.

Model

Solution and Estimation

Empirical Results

Conclusions

Estimating the Nonlinear Model

► Three challenges: multiple regimes, second-order, endogenous transition.

- Bianchi (2013) solves the first challenge.
- We use unscented Kalman Filter (UKF) with sigma points to evaluate the likelihood function (Binning and Maih, 2015) to solve the second and third challenges.
- Bayesian estimation with standard MCMC methods.
- We calibrate parameters that can be pin down from the first moments of the data and estimate critical ones

Model 0000000 Solution and Estimation

Empirical Results

Conclusions

Data for Estimation

- Data for Mexico from 1981:Q1 to 2016:Q4
- Observables
 - GDP growth
 - Consumption growth
 - Investment growth
 - Country interest rate constructed as in Uribe and Yue (2006)
 - Current account to GDP ratio
 - Import prices

Measurement errors restricted to 5% of the variance of each observable

Model

Solution and Estimation

Conclusions 00000

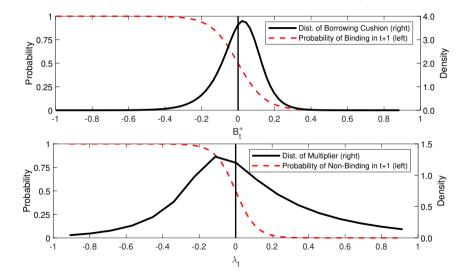
Estimation Results: Parameters of Interest

Par.	Description	Prior	Posterior			
			Mode	5%	50%	95%
ι	Capital Adj.	N(10,5)	12.70	12.65	12.70	12.72
ϕ	Working Cap.	U(0,1)	0.71	0.710	0.720	0.721
<i>r</i> *	Mean Int. Rate	N(0.0177,0.01)	0.017	0.012	0.017	0.022
κ	Leverage	U(0,1)	0.17	0.16	0.17	0.20
ρ_a	Autocor. TFP	B(0.6,0.2)	0.9796	0.9653	0.9793	0.9881
$ ho_e$	Autocor. Exp	B(0.6,0.2)	0.9111	0.9066	0.9132	0.9237
ρ_P	Autocor. Imp Price	B(0.6,0.2)	0.9711	0.9609	0.9754	0.9549
ρ_d	Autocor. Pref.	B(0.6,0.2)	0.9810	0.9753	0.9810	0.9843
$ ho_{r^*}$	Autocor. Persist. Int. Rate	B(0.6,0.2)	0.8929	0.8782	0.8896	0.8995
σ_a	SD TFP	IG(0.01,0.01)	0.008	0.007	0.008	0.010
σ_e	SD Exp.	IG(0.1, 0.1)	0.18	0.17	0.18	0.19
σ_{p}	SD Imp. Price	IG(0.1,0.1)	0.05	0.04	0.05	0.053
σ_d	SD Pref.	IG(0.1,0.1)	0.11	0.10	0.11	0.12
σ_r	SD Trans. Int. Rate	IG(0.01,0.01)	0.003	0.001	0.003	0.004
σ_{r^*}	SD, Persist Int. Rate	IG(0.01,0.01)	0.005	0.004	0.005	0.006
γ_0	Logistic, Enter Binding	U(0,150)	13.55	10.90	13.71	18.01
γ_1	Logistic, Exit Binding	U(0,150)	17.80	15.78	17.80	19.81

Solution and Estimation

Empirical Results

Estimated Logistic Functions and Their Endogenous Drivers



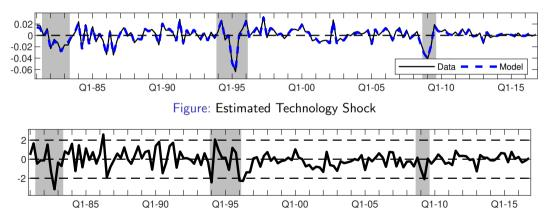
Solution and Estimation

Empirical Results

Conclusions

Model Fits Mexican Cycles and Crises Well without Large Shocks

Figure: Fitted Output Growth





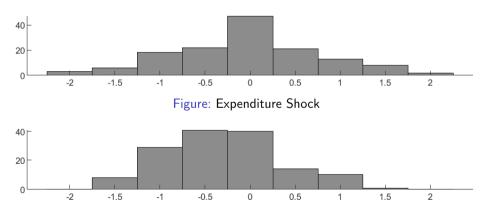
Solution and Estimation

Empirical Results

Conclusions

Histograms

Figure: TFP Shock



Model

Solution and Estimation

Empirical Results

Conclusions 00000

Second Moments of Model In Line with Data

	Relative	e Std. Dev.	Correlations		
Data Series	Data	Model	Data	Model	
Output Growth	1.00	1.00	1.00	1.00	
Consumption Growth	1.25	1.92	0.73	0.98	
Investment Growth	5.37	5.75	0.53	0.90	
Trade Balance to Output Ratio	1.24	0.80	-0.20	-0.21	
Country Interest Rate	1.36	0.15	-0.11	-0.03	

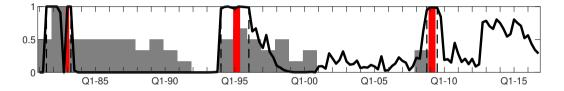
Solution and Estimation

Variance Decomposition: Different Shocks Drive Real/Financial Variables

			Import		Temp.	Pers.
Variables / Shocks	TFP	Expend.	Prices	Pref.	Int. Rate	Int. Rate
Output	33.2	17.2	15.7	25.4	2.5	6.0
Consumption	30.3	23.4	14.3	20.6	3.8	7.6
Investment	19.2	29.8	10.3	25.6	4.6	10.5
Trade Bal/Output	9.5	35.2	8.8	17.2	9.2	20.1
Interest Rate	0.0	0.0	0.0	0.0	21.1	78.9
Borrowing Cush.	10.6	32.3	9.9	21.3	9.9	16.0
Debt/Output	15.2	25.5	7.6	40.9	1.4	9.5
Multiplier	9.5	40.5	9.5	18.1	9.6	12.8



Model Identifies Sudden Stops in Line with Mexico's History of Crises



- Crisis episodes defined as consecutive periods in which the smoothed probability of binding regime (solid black line) is larger than 90%
- Crisis episodes (dashed vertical lines): Debt crisis 8 quarters; Tequila crisis 9 quarters; GFC 4 quarters
- Narrative Crisis Tally Index of Reinhart and Rogoff (2009) (grey bars): historical crisis episodes much more persistent than traditional model-based episodes (red bars)

oduction

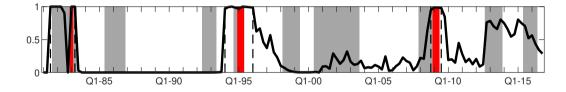
Model

Solution and Estimation

Empirical Results

Conclusions

Model Does Not Mistake Recessions for Crises



- OECD recession dates in light grey
- Recessions are not necessarily accompanied by binding borrowing constraint

Model

Solution and Estimation

Empirical Results

Conclusions 00000

Every Crisis Is Different

			Imp.		Trans	Persist
Time Period	TFP	Exp.	Prices	Pref	Int Rt.	Int Rt.
1983 Debt Crisis						
Two Quarters Prior (81Q1:Q2)	0.4	0.4	0.7	-3.2	0.9	0.8
During Crisis (81:Q3-83:Q2)	0.4	5.3	-2.0	-2.8	0.0	-0.8
Two-years After (83:Q3-85:Q2)	0.8	1.0	-0.6	0.2	-0.7	-0.7
1995 Tequila Crisis						
Two-years Prior (92:Q1-93:Q4)	-0.1	-1.0	0.4	0.7	0.1	-0.1
During Crisis (94:Q1-96:Q1)	-2.2	-0.7	0.5	1.3	0.2	0.9
Two-years After (96:Q2-98Q1)	-0.1	-0.2	0.2	1.1	-0.6	-0.4
2009 Global Fin. Crisis						
Two-years Prior (06:Q4-08:Q3)	-0.7	2.1	-0.7	-0.2	-0.7	0.2
During Crisis (08:Q4-09:Q3).	0.2	-1.2	0.3	0.5	0.2	0.0
Two-years After (09:Q4-11:Q3)	-0.4	-1.1	0.4	0.8	0.1	0.1

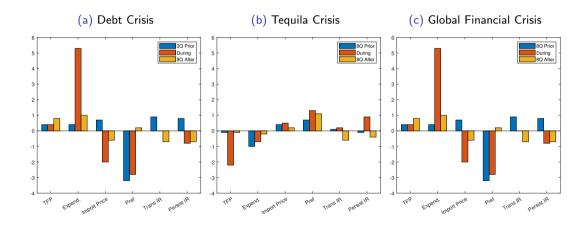
Model

Solution and Estimation

Empirical Results

Conclusions

Estimated Relative Importance of Shocks in Mexico's Crises



Model

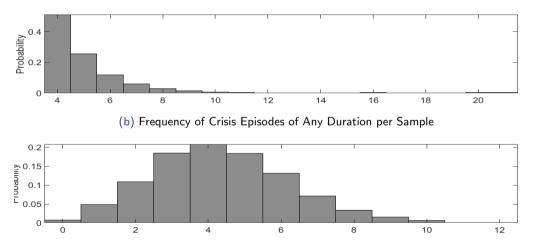
Solution and Estimation

Empirical Results

Conclusions

Model Generates Long-lasting Crises as Rare Events

(a) Crisis Episodes of at least Four Consecutive Quarters



Model

Solution and Estimation

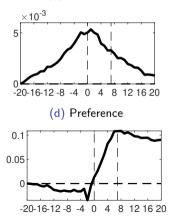
Empirical Results

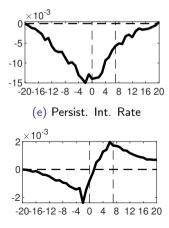
Conclusions 00000

Cocktails of Shocks Driving Crisis Dynamics

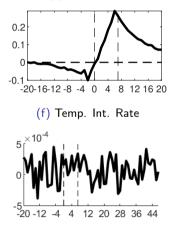
(b) Import Prices

(a) Technology





(c) Expenditure



Solution and Estimation

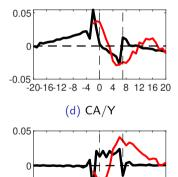
Empirical Results

Conclusions

Crises have Slow Buildups, Large Crashes, and Persistent Effects

(b) Consumption

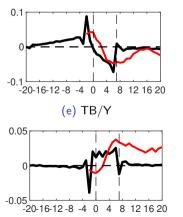
(a) Output



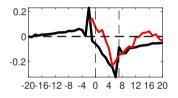
0 4 8 12 16 20

-0.05

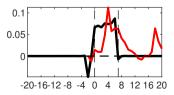
-20-16-12 -8 -4



(c) Investment





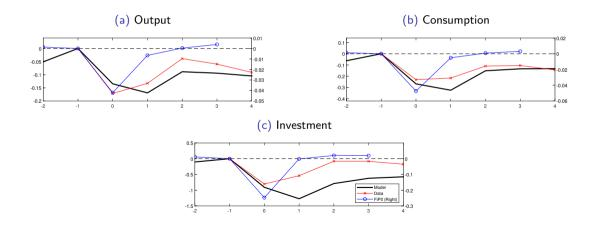


Solution and Estimation

Empirical Results

Conclusions

Comparing endogenous switching model with traditional OBC model





Solution and Estimation

Empirical Results

Conclusions •0000

Conclusions

- We propose a new approach to specifying and solving models with occasionally binding frictions suitable for estimation
- ▶ We use the framework to study Mexican history of cycles and crises
- > We find that the model fits the data well with its mechanisms rather than large shocks
- Model identifies crisis episodes of variable duration and intensity driven by different shocks at different times without ad hoc restrictions and in a more data consistent manner than traditional OBC models

Model

Solution and Estimation

Empirical Results

Conclusions 00000

Calibrated Parameters

Value
$\beta = 0.9798$
ho=2
$\omega = 1.846$
$\eta=$ 0.3053
lpha= 0.5927
$\delta = 0.02277$
$P^{*} = 1.028$
$E^{*} = 0.2002$
$\psi_r = 0.001$
$ar{B} = -6.117$

Model

Solution and Estimation

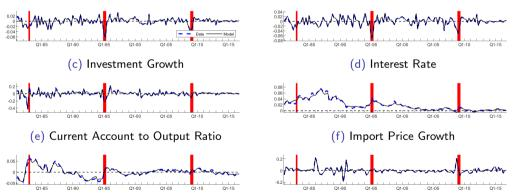
Empirical Results

(b) Consumption Growth

Conclusions

Model Fits Mexican Cycles and Crises Well

(a) Output Growth



Model 0000000 Solution and Estimation

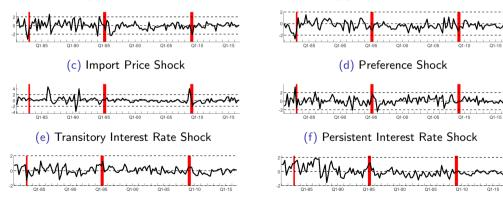
Empirical Results

(b) Expenditure Shock

Conclusions

Large Shocks Not Required to Fit the Data

(a) TFP Shock





Transition Probabilities show Exogenous Switching would be Misspecified

